

## January FY2024 Economic Outlook & Revenue Assessment Committee Presentation

Jeff McCray, Chairman Idaho State Tax Commission

Benefit the people of Idaho with courteous customer service and education by providing fair, efficient, and effective revenue and tax administration



Great people. Helping you. Serving Idaho.

### What you'll see here...

- Factors impacting the economy and tax revenues
- Time series revenues for individual income tax, business income tax, sales tax, and total Tax Commission-collected tax revenues distributed to the general fund
- Tax Commission's FY2024 & FY2025 Green Sheet projections

#### **Revenue Estimate Factors**

- Tax return filings
- Underemployment
- Continued global and political uncertainty
- Population growth in Idaho
- Inflationary factors
- Chairman's Conservatism



3

Great people. Helping you. Serving Idaho.

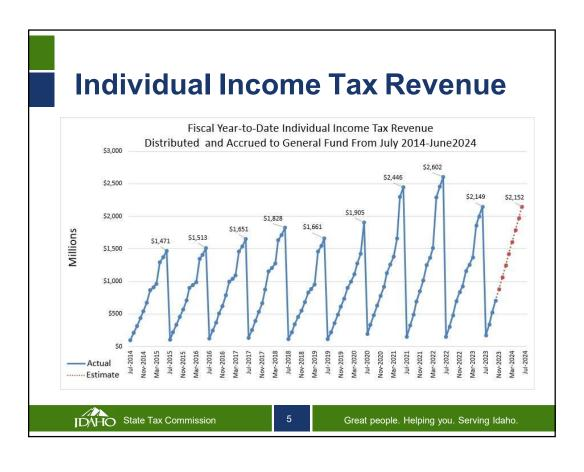
# Revenue Estimate Factors (cont'd)

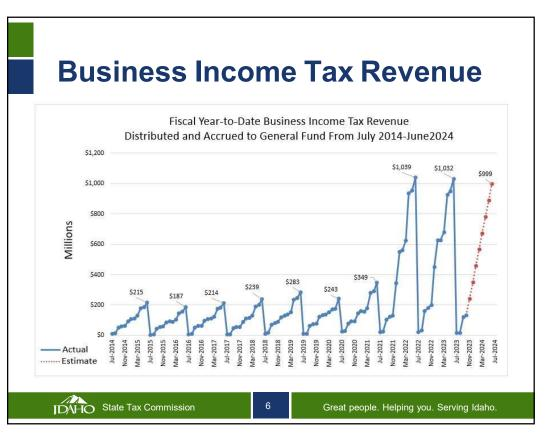
- Policy changes
  - HB-0001: Taxation, Rebates, Education
    - Establishing a flat Individual Income and Corporate tax rate of 5.8%
  - HB 292: Sales Tax Distribution 63-3638(17)
    - o \$330 M to public school fund
    - \$80 M to in-demand career fund
  - HB 245: Cigarette Tax Distribution 63-2520(b)(2)
    - \$240,000 increase to cancer registry fund

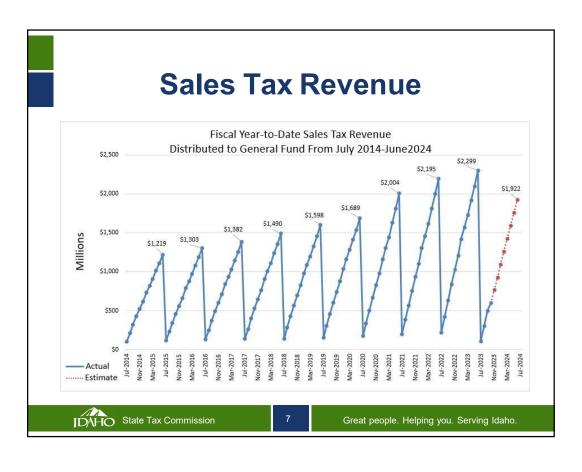


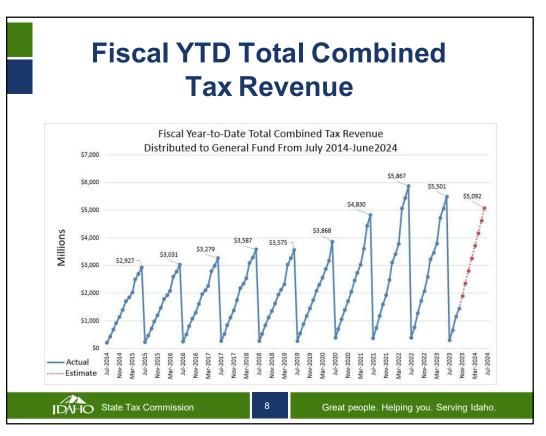
4

Great people. Helping you. Serving Idaho.









### **Tax Commission General Fund Estimates for FY2024 (in Millions)**

Idaho State Tax Commission	General F	und Estima	te for Fisc	al 2024 (M)		
	FY2023	FY2024				
Тах Туре	Actual	Estimate	Difference	Percent Change		
Individual Income Tax	\$2,148.7	\$2,151.5	\$2.8	0.1%		
Corporate Income Tax	\$1,031.9	\$999.5	-\$32.4	-3.1%		
Sales Tax	\$2,299.2	\$1,922.1	-\$377.1	-16.4%		
Product Taxes						
Cigarette	\$1.3	\$0.0	-\$1.3	-100.0%		
Tobacco Products	\$10.9	\$9.2	-\$1.7	-15.8%		
Beer	\$2.2	\$2.2	\$0.0	-1.5%		
Wine	\$5.4	\$5.2	-\$0.3	-5.0%		
Product Tax Total	\$19.9	\$16.5	-\$3.3	-16.7%		
Other Taxes						
KWH	\$1.6	\$1.9	\$0.3	16.0%		
Mine License	\$0.0	\$0.5	\$0.5	N/A		
Total	\$1.7	\$2.4	\$0.7	43.9%		
ISTC Total	\$5,501.3	\$5,092.0	-\$409.2	-7.4%		
General Funds Not Collected by the ISTC	\$446.8	\$416.0	-\$30.8	-6.9%		
Grand Total	\$5,948.0	\$5,508.0	-\$440.0	-7.4%		
*Some of the totals and percent changes are impacted by rounding to the nearest \$100,000.						
** Sales Tax does not include revenues credited to the tax relief fund.						

IDAHO State Tax Commission

Great people. Helping you. Serving Idaho.

### **Tax Commission General Fund Estimates for FY2025 (in Millions)**

Idaho State Tax Commission General Fund Estimate for Fiscal 2025 (M						
	FY 2024	FY 2025				
Tax Type	Estimate	Estimate	Difference	Percent Change		
Individual Income Tax	\$2,151.5	\$2,188.1	\$36.6	1.7%		
Corporate Income Tax	\$999.5	\$1,000.5	\$1.0	0.1%		
Sales Tax	\$1,922.1	\$1,987.3	\$65.2	3.4%		
Product Taxes						
Cigarette	\$0.0	\$0.0	\$0.0	N/A		
Tobacco Products	\$9.2	\$8.9	-\$0.3	-3.5%		
Beer	\$2.2	\$2.2	\$0.0	1.6%		
Wine	\$5.2	\$5.2	\$0.1	1.4%		
Product Tax Total	\$16.5	\$16.3	-\$0.2	-1.3%		
Other Taxes						
KWH	\$1.9	\$1.9	\$0.0	-1.99		
Mine License	\$0.5	\$0.2	-\$0.3	-60.0%		
Total	\$2.4	\$2.1	-\$0.3	-13.99		
ISTC Total	\$5,092.0	\$5,194.2	\$102.2	2.0%		
General Funds Not Collected by the ISTC	\$416.0	\$412.4	-\$3.6	-0.9%		
Grand Total	\$5,508.0	\$5,606.6	\$98.6	1.89		
*Some of the totals and percent changes	are impacted	d by rounding to	the nearest	\$100,000.		
** Sales Tax does not include revenues cr	redited to the	e tax relief fund.				

IDAHO State Tax Commission

Great people. Helping you. Serving Idaho.

